

# Financial Solutions & support in the digital age

Usual risks with unusual RoE potential - US market

Dr. Klaus Miller, Member of the Executive Board 22<sup>nd</sup> International Investors' Day Frankfurt, 23 October 2019



## **Agenda**

- 1 Latest developments: US mortality business
- 2 At a glance: US life insurance market
- 3 Some facts: US Financial Solutions business
- 4 Brief insight: digital age

## Security Life of Denver (SLD) YRT rate increase

## Latest developments



101 Company groups



778

**Treaties** 



332 m.

Recaptures 2018 IFRS losses



Up to 45 m.

Expected recaptures 2019 IFRS losses<sup>1)</sup>

The vast majority did not challenge SLD's right to increase rates.

No more than a handful of potential disputes.

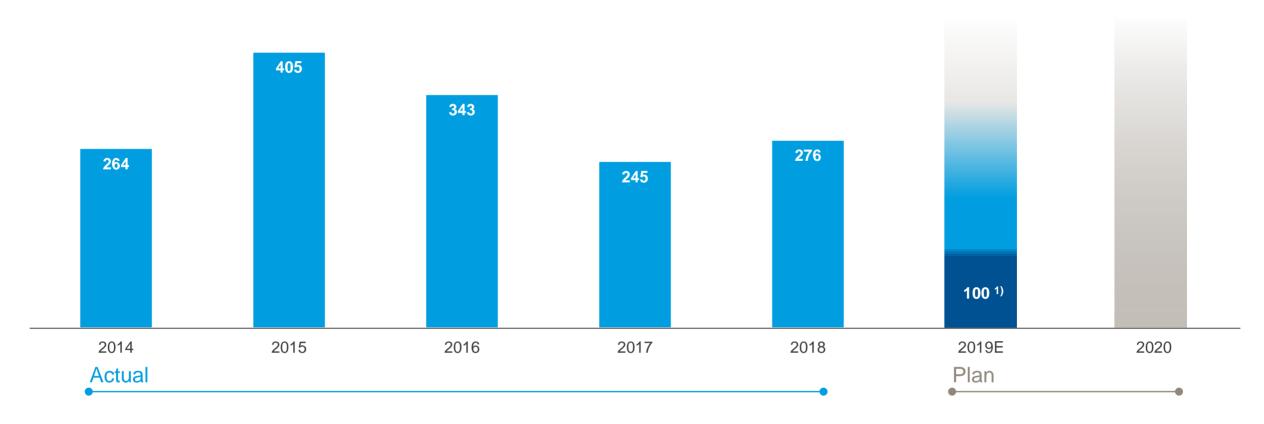
1) As at F2/2019

## Resolving the issue of legacy US mortality business...

... will have a significant positive effect on L&H EBIT in the future

**L&H EBIT** 

in m. EUR



1) One-off effect Viridium as of Q2/2019 / E = Estimated




#### Did we miss anything...

#### ... where things could go wrong in the future

Critical issues in the US L&H market

- Long Term Care
- Reduced mortality improvements
- Post Level Term

All are manageable for Hannover Re





# **US** life insurance market

#### Top US life reinsurers by life insurance in force, 2018

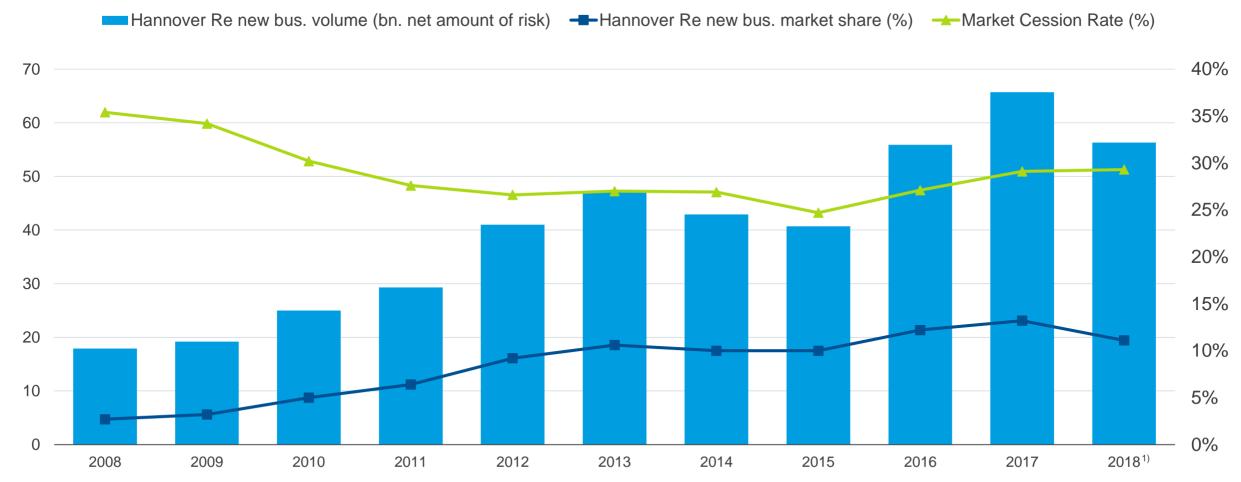
Company group	Total amount in force (USD 000s)	% of total individual	Group
Canada Life	3,138,651,962	9.2	90.8
RGA Reinsurance Co.	1,875,293,276	94.9	5.1
SCOR Life US Group	1,840,027,921	98.2	1.8
Swiss Re L&H America Inc.	1,405,276,831	91.7	8.3
Munich American Reassurance Co.	1,354,817,191	72.1	27.9
Hannover Life Reassurance of America	1,307,947,537	99.9	0.1
General Re Life Corp.	187,945,000	93.4	6.6
Employers Reassurance Corp.	108,918,728	100.0	0.0
Wilton Reassurance Co.	75,429,161	100.0	0.0
Optimum Re Insurance Do.	70,089,090	100.0	0.0
PartnerRe Life Reinsurance Co of America	58,225,149	100.0	0.0

Despite the growth potential in Asia, Latin America and other areas, the US will remain the largest market for L&H business.

Source: AM Best data and research, 12 April 2019

# **Traditional Mortality Risk Business Development**

2009 - 2018



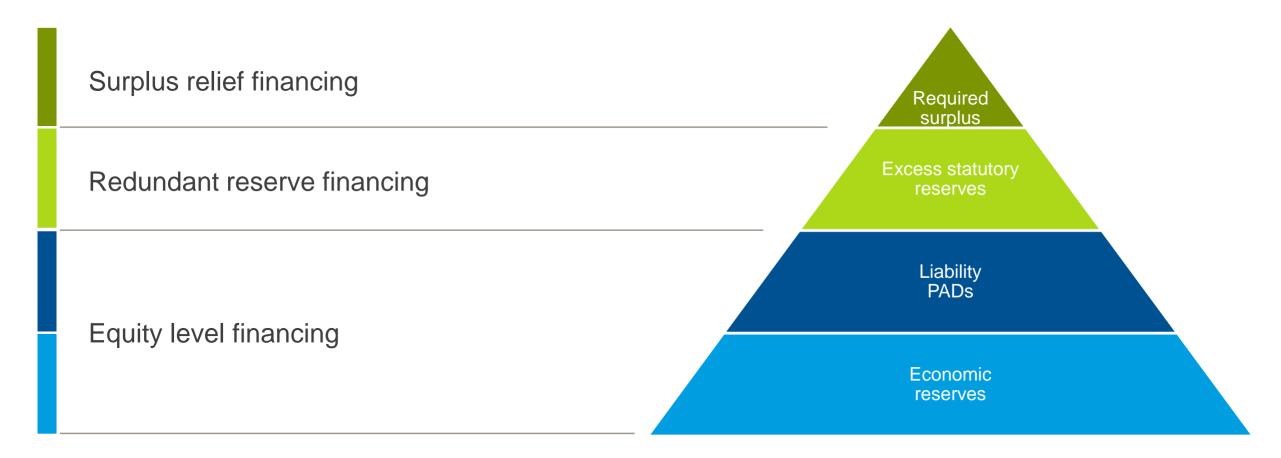
SOA Life Reinsurance Surveys 2008-2018



<sup>1) 2018</sup> cession rate direct face amount estimated at this time, and based on 1% actual growth in 2018 direct premiums

## **Capital funding has varying costs**

#### Asset subordination view

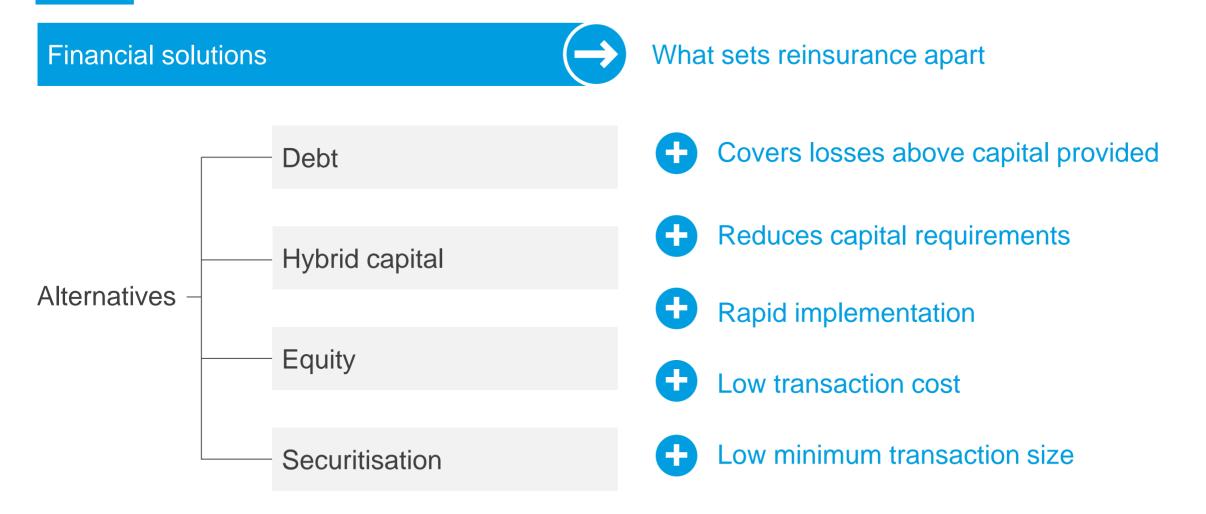


Capital funding requirements

Maslow's hierarchy of needs

#### **Alternative capital sources**

Financial solution repayments are subject to business performance



#### **US** landscape: individual life insurance financing

Life financing via coinsurance

Financial crisis: funded structures become very difficult to execute

Increased use of captive structures and varying forms involving unfunded structures

Principle-based reserving for new business first operative in 2017

Transition period until beginning 2020

2000 - 2005 2005 - 2007 2008 2009 - 2010 2011 - 2014 2014 2017 - <mark>2020</mark>

Captives fund XXX reserves within the capital markets via securitisations

Regulators open to alternative financing solutions Banks offer conditional LOC solutions but need to hedge risks AG48 provides extra guidance: use of captives & alternative forms of capital financing

#### **US landscape: retirement market**

Annuity financing via coinsurance

Financial crisis

Substantial increase in usage of reinsurance for alternative financing Increase in offshore reinsurers seeking asset intensive business

PBR<sup>2)</sup> for FA/FIA targeted for 2022, will change need for & landscape of future transactions

1990s	2000 - 2006	2008	2009 - 2015	2016 - 2018	Current	Future
	Annuity financing via coinsurance for FA/FIA <sup>1)</sup> still common		FA/FIA companies increasing usage of reinsurance for alternative capital		Majority of FA/FI writers seeking reinsurance for alternative financor offshore partr	cing

<sup>1)</sup> Fixed annuities / Fixed Indexed annuities

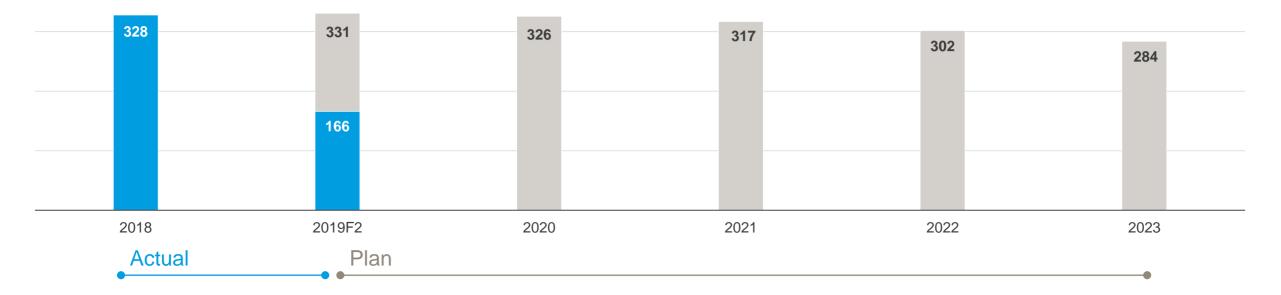
<sup>2)</sup> Principle-based reserving

#### **Our US Financial Solution business**

## In-force only

**All figures** 

in m. USD



No new business included



#### Some facts about Financial Solutions



#### **Underlying risks**

Identical for Financial Solutions and Risk Solutions



#### **Negative developments**

Would hit Risk Solutions earlier than Financial Solutions



#### **Treaty term**

Typically between 5 and 20 years



#### **Risk profile**

Stable over term; hence stable profit signature



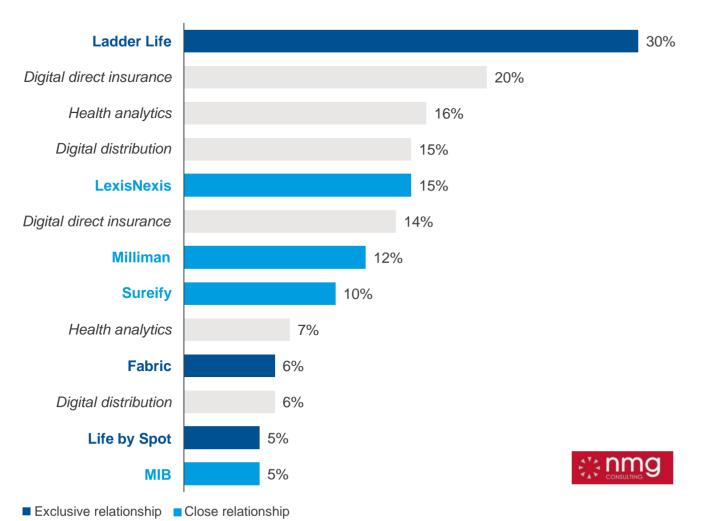
# hr|ReFlex & hr|Quirc Support in the digital age




As at September 2019



# **Support in the digital age – nominations 2019**







Source: NMG's 2019 US Individual Mortality Program



We're extremely pleased to partner with an industry-leading innovator. We are deeply impressed by the quality of Hannover Re's risk assessment, their hr|ReFlex underwriting technology platform and the spirit of partnership needed to delight the modern consumer.

Jamie Hale, CEO & Co-Founder, Ladder



FinTech Breakthrough award 2019

Top company InsurTech innovation

FinTech Breakthrough



**Real Simple Smart Money award 2019** 

Best insurer to get life cover easy

Real Simple



Model insurer of the year award 2018

Innovation and emerging technologies

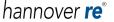
Celent Model insurance



Most innovative companies award 2018

Revamped life insurance offerings\*

Fast company



<sup>\*</sup> In cooperation with Social Finance

## **Key takeaways**

1

#### **Security Life of Denver**

- Resolving issue of legacy US mortality business is on track
- Positive effect on future L&H EBIT

2

#### **Financial Solutions**

- Minimal exposure to market risks or other non-core risks
- Strong run-off earnings expected paired with promising new business potential

3

#### Insurtechs

- Will play a major role in (re)insurance value chain
- Hannover Re is an innovative partner



#### **Disclaimer**

This presentation does not address the investment objectives or financial situation of any particular person or legal entity. Investors should seek independent professional advice and perform their own analysis regarding the appropriateness of investing in any of our securities.

While Hannover Re has endeavoured to include in this presentation information it believes to be reliable, complete and up-todate, the company does not make any representation or warranty, express or implied, as to the accuracy, completeness or updated status of such information.

Some of the statements in this presentation may be forward-looking statements or statements of future expectations based on currently available information. Such statements naturally are subject to risks and uncertainties. Factors such as the development of general economic conditions, future market conditions, unusual catastrophic loss events, changes in the capital markets and other circumstances may cause the actual events or results to be materially different from those anticipated by such statements.

This presentation serves information purposes only and does not constitute or form part of an offer or solicitation to acquire, subscribe to or dispose of, any of the securities of Hannover Re.

© Hannover Rück SE. All rights reserved. Hannover Re is the registered service mark of Hannover Rück SE.

